# **Objects**

## **Objects**

- Objects represent information
- They consist of data and behavior, bundled together to create abstractions
- Objects can represent things, but also properties, interactions, & processes
- A type of object is called a class; classes are first-class values in Python
- Object-oriented programming:
  - A metaphor for organizing large programs
  - Special syntax that can improve the composition of programs
- In Python, every value is an object
  - All objects have attributes
  - A lot of data manipulation happens through object methods
  - Functions do one thing; objects do many related things

**Example: Strings** 

# Representing Strings: the ASCII Standard

American Standard Code for Information Interchange

	"Bell" (\a) ASCII Code Chart									"Line feed" (\n)							
		0	1	2	3	ι 4	5	6	<sub>1</sub> 7	8	9	_ A /	В	С	D	Ε	ı F ı
I	0	NUL	SOH	STX	ETX	EOT	ENQ	ACK	BEL	BS	HT	LF	VT	FF	CR	S0	SI
ر د	1	DLE	DC1	DC2	DC3	DC4	NAK	SYN	ETB	CAN	EM	SUB	ESC	FS	GS	RS	US
DIL	2		!	=	#	\$	%	&	-	(	)	*	+	,	-	•	/
<b>n</b>	3	0	1	2	3	4	5	6	7	8	9		;	<	=	^	?
-	4	@	Α	В	C	D	Е	F	G	Н	I	J	К	L	М	N	0
0 M O	5	Р	Q	R	S	Т	U	٧	W	Х	Υ	Z	[	\	]	^	_
	6	`	а	b	U	d	е	f	g	h	i	j	k	ι	m	n	0
)	키	р	q	r	s	t	u	٧	w	х	у	z	{	Ι	}	1	DEL

16 columns: 4 bits

- Layout was chosen to support sorting by character code
- Rows indexed 2-5 are a useful 6-bit (64 element) subset
- Control characters were designed for transmission (Demo)

# Representing Strings: the Unicode Standard

- 109,000 characters
- 93 scripts (organized)
- Enumeration of character properties, such as case
- Supports bidirectional display order
- A canonical name for every character

U+0058 LATIN CAPITAL LETTER X

U+263a WHITE SMILING FACE

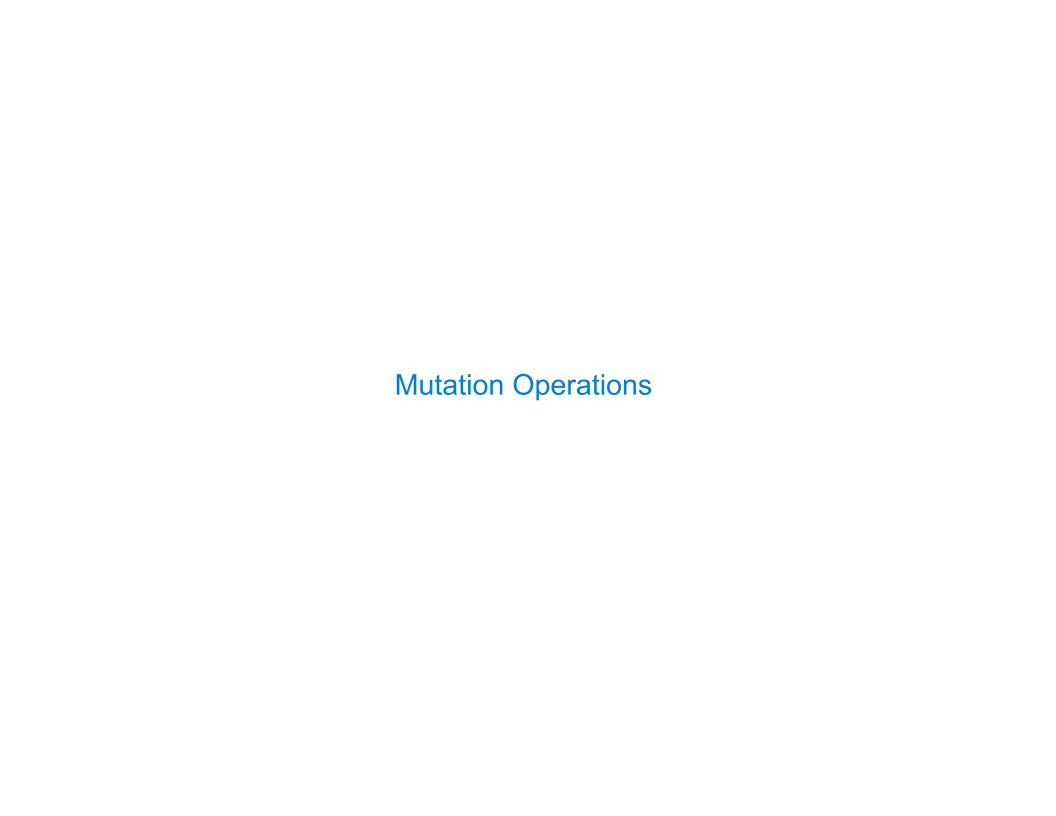
U+2639 WHITE FROWNING FACE

<b>拏</b>	聲	<b>聳</b> 8073	题 8074	聵 8075	<b>最</b> 8076	職	鴉
建	腲	腳	<u>腴</u>	服	服	届	腸
製	色	<b>丰色</b>	<b></b>	艵	艶	豐色	## 8278
笔 8371	重	式 8373	荴	惹	<b>芩</b>	荷 8377	夢 8378
葱	慕	葳	蔵	葵	葶	葷	恵

http://ian-albert.com/unicode\_chart/unichart-chinese.jpg





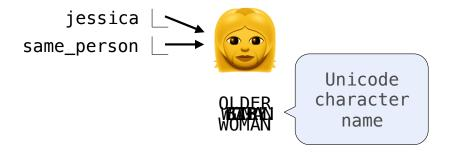


## Some Objects Can Change

#### [Demo]

First example in the course of an object changing state

The same object can change in value throughout the course of computation



All names that refer to the same object are affected by a mutation Only objects of *mutable* types can change: lists & dictionaries

{Demo}

## Mutation Can Happen Within a Function Call

A function can change the value of any object in its scope

```
>>> four = [1, 2, 3, 4]
                                              def mystery(s): or def mystery(s):
>>> len(four)
                                                  s.pop()
                                                                        s[2:] = []
4
                                                  s pop()
>>> mystery(four)
>>> len(four)
>>> four = [1, 2, 3, 4]
                                              def another_mystery():
>>> len(four)
                                                  four pop()
                                                  four pop()
>>> another_mystery() # No arguments!
>>> len(four)
```

# **Tuples**

#### Tuples are Immutable Sequences

Immutable values are protected from mutation

```
>>> turtle = (1, 2, 3)
>>> ooze()
>>> turtle
(1, 2, 3)

Next lecture: ooze can
change turtle's binding

>>> turtle
(1, 2, 3)

>>> turtle = [1, 2, 3]
>>> ooze()
>>> turtle
['Anything could be inside!']
```


The value of an expression can change because of changes in names or objects

```
Name change:
>>> x = 2
>>> x + x

4
>>> x = [1, 2]
>>> x + x
[1, 2, 1, 2]
>>> x append(3)
>>> x + x
[1, 2, 3, 1, 2, 3]
```

An immutable sequence may still change if it contains a mutable value as an element

```
>>> s = ([1, 2], 3)
>>> s[0] = 4
ERROR
>>> s[0][0] = 4
>>> s[0][0] = 4
```



## Sameness and Change

- As long as we never modify objects, a compound object is just the totality of its pieces
- A rational number is just its numerator and denominator
- This view is no longer valid in the presence of change
- A compound data object has an "identity" in addition to the pieces of which it is composed
- A list is still "the same" list even if we change its contents
- · Conversely, we could have two lists that happen to have the same contents, but are different

```
>>> a = [10]
                                    >>> a = [10]
                                    >>> b = [10]
>>> b = a
>>> a == b
                                    >>> a == b
True
                                    True
                                    >>> b_append(20)
>>> a_append(20)
>>> a == b
                                     >>> a
True
                                     [10]
>>> a
                                    >>> h
[10, 20]
                                    [10, 20]
>>> b
                                    >>> a == b
[10, 20]
                                    False
```

# **Identity Operators**

#### **Identity**

evaluates to True if both <exp0> and <exp1> evaluate to the same object

#### **Equality**

evaluates to True if both <exp0> and <exp1> evaluate to equal values

#### Identical objects are always equal values

## Mutable Default Arguments are Dangerous

A default argument value is part of a function value, not generated by a call

```
Global frame
                                                            >func f(s) [parent=Global]
>>> def f(s=[]):
         s append(3)
                                                 f
                                                              list
         return len(s)
                                                                  3
                                                               3
                                f1: f [parent=Global]
>>> f()
>>> f()
                                            Return
                                             value
                                                               Each time the function
                                                                is called, s is bound
>>> f()
                                f2: f [parent=Global]
                                                                  to the same value!
                                            Return
                                             value
                                f3: f [parent=Global]
                                            Return
                                             value
```

<u>Interactive Diagram</u>